

## GAUGE ISOLATOR NEEDLE VALVES IN LINE

The FT290 isolator needle valves (in line) are normally used to protect the pressure gauge since they have the double function of dampening pressure surge during opening and of isolating the pressure gauge entirely. Pressed in high-resistance steel, protected by an accurate treatment, subjected to strict tests, they ensure reliability and long life. A rotating swivel nut allows for accurate pressure gauge orientation. The sealing, standard supplied, and inserted in the nut, prevents any drawing between the connection and the gauge.

For pressure gauge with taper threads, it will be necessary to use copper washers FT 1201 shown on page 182 of this catalogue (to be requested separately). Suitable for pressure up to 400 bar and temperature from -20° to +100° they can be panel mounted by use of log nut (G), supplied on request.

### **On request**

• Versions with connections female/female (01)

- For rigid pipes (04)
- For flexible pipes (05)
- Seals in Viton (V)
- Complete with lock nut (G). Indicate whether KM or hexagonal
- Version in AISI 316 code FT 2290



2

UNI 339

\$

øF

# 


### DIMENSIONS

Түре	ΠNΙ	A2 UNI 339	В	ØC	D	E	ØF	G	Н	L	Μ	Ν	Р	S	DR	ES	WEIGHT K G
14	1/4"G	1/4"Gc	13	5,6	20	61,5	34	12	M15x1	53	15	2	8,5	33	2018	18	0,125
12	1/2"G	1/2"Gc	16	6,5	32	83	40	12,5	M2Ox1	82,5	19	6	11	40	2021	27	0,413
COLUMN TO A		CINC: PROC															

# EXAMPLE FOR ORDERING

Code	Type F/F	Connection	PANEL LOCK NUT	VITON SEAL			
FT 290	14	01	G	V			
FT 290	12	-	G	-			

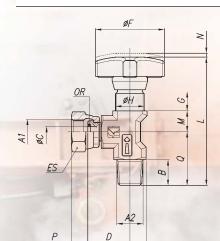




# MATERIALS

BODY	9 S MN PB 23 - UNI 5105 - PRESS FORG.								
NEEDLE	35 S MN PB 23 - UNI 5105 - BURNISHED								
OR	NITRILE								
ANTIEXTRUSION RING	PTFE								
HANDWHEEL	Nylon 66								
All components are surface treated and protected									

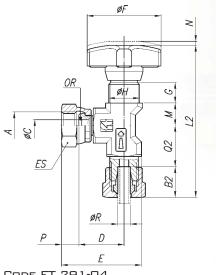
All components are surface treated and protected



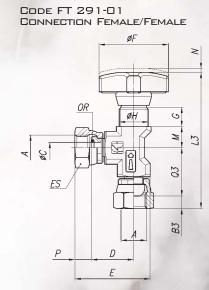
E

SPECIAL VERSIONS SUPPLIED ON REQUEST AT LEAST 200 PIECES

FOR QUANTITIES OF



CODE FT 291-04 CONNECTION RIGID PIPES - DIN 2353



CODE FT 291-05 CONNECTION FLEXIBLE PIPES DIN 3861 - DIN 7611

DIM	ENSI	[ONS	5																			
А	В1	В2	ВЗ	ØС	D	Е	ØΕ	G	Н	L 1	L2	LЗ	М	Ν	Р	Q 1	Q Z	Д З	R	ES	ΟR	Peso Kg
1/4"E	; 11	15	6,5	5,6	22	40	34	10	M15x1	65	73	69,5	11	2	9,5	27	20	25	6	18	2018	o1 <b>0,125</b>
																						040,135
																						050,130

## GAUGE ISOLATOR NEEDLE VALVES 90° ANGLE

The isolator needle valves FT 291 (90° angle) are normally used to protect the pressure gauge since they have the double function of dampening pressure surge during opening and of isolating the pressure gauge entirely. Pressed in high-resistance steel, protected by an accurate treatment, subjected to strict tests, they ensure reliability and long life.

A rotating swivel nut allows for accurate pressure gauge orientation. The sealing, standard supplied, and inserted in the nut, prevents any drawing between the connection and the gauge.

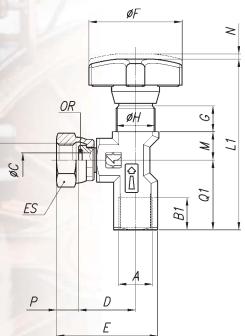
For pressure gauge with taper threads, it will be necessary to use copper washers FT 1201 shown on page ??? of this catalogue (to be requested separately). Equipped with connectors Ft 299-24 (see page 103), they also allow the connection with attack of 1/2" Gas (as alternative it is advisable the use of the series FT 290-12).

Suitable for pressure up to 400 bar and temperature from  $-20^{\circ}$  to  $+100^{\circ}$  they can be panel mounted by use of log nut (G), supplied on request.

#### On request

- Versions with connections female/female (01)
- For rigid pipes (04)
- For flexible pipes (05)
- Seals in Viton (V)
- Complete with lock nut (G). Indicate whether KM or hexagonal
- Version in AISI 316 code FT 2291





### DIMENSIONS

Түре	A 1 UNI 338	AZ UNI 339	В	ØС	D	E	ØΕ	G	Н	L	Μ	Ν	Ρ	Q	ES	OR	Weight kg
14	1/4"G	1/4"Gc	13,5	5,6	22	40	34	10	M15x1	66	11	2	8,5	28	18	2018	0,105

T

## EXAMPLE FOR ORDERING

Code	Connection female female	PANEL RING NUT	VITON SEAL
FT 291	01	G	V